

frida and frida TD BAUR VLF tester and diagnostics devices





The new cable condition evaluation generation

- Cable testing and dissipation factor diagnostics in one device
- Easy and quick test setup
- Automatic testing and diagnostic sequences
- Compact dimensions and lightweight

The portable BAUR frida and frida TD devices are used

- for testing medium-voltage cables and electrical equipment (generators, transformers and switchgear)
- for cable sheath testing
- for cable diagnostics (frida TD):
 - Dissipation factor measurement and Monitored Withstand Test with tan δ
 - Partial discharge measurement*
 - Full Monitored Withstand Test with tan δ and partial discharge measurement $\!\!\!\!\!^*$

The **VLF testing** makes it possible to locate insulation faults in plastic- and paper-insulated mass-impregnated cables in the shortest of testing times without impairing the quality of the surrounding insulating material.

The **dissipation factor diagnostics** with 0.1 Hz VLF truesinus® provides differentiated information on the ageing condition of paper-insulated mass-impregnated and PE/XLPE cables. In the case of PE/XLPE cables, the dissipation factor measurement is capable of differentiating between new, slightly or severely "water tree"-damaged cables. This makes it possible to prioritise the need to replace cables.

The **Monitored Withstand Test with tan delta** combines the cable testing and dissipation factor measurement, allowing an accurate and comprehensive assessment of the cable condition. In addition, there is minimum load on the cable due to the optimised test duration.

Monitored Withstand Test MWT in accordance with IEEE 400

- MWT with tan δ
- Full MWT with tan δ and PD test (with the PD-TaD 62)

Features

frida and frida TD

- Max. test voltage 24 kV_{rms} / 34 kV_{peak}
- Voltage shapes: VLF truesinus®, VLF square wave voltage and DC voltage
- VLF truesinus® test technology enables load-independent, reproducible sinusoidal high voltage
- Cable testing according to:
 DIN VDE 0276-620/621 (CENELEC HD 620/621), IEEE 400-2012, IEEE 400.2-2013, IEC 60060-3
- Cable sheath testing according to IEC 60502/ IEC 60229
- Voltage withstand test on electrical equipment according to IEEE 433

frida TD

- Dissipation factor testing of electrical equipment and medium-voltage cables up to
- Highly precise dissipation factor measurement with precision of 1 x 10⁻⁴
- Detection of leakage currents using VSE box (option)
- Better overview of the cable condition thanks to Full Monitored Withstand Test (Full MWT) in combination with PD-TaD 62
 - See page 2 for available methods and combinations of methods
- Fully automated and individually programmable diagnostic sequences incl. evaluation

General Information

- Data transfer via USB interface
- Management of test and measurement data with Excel-based Diagnostic Reporter application
- Automatic discharge unit
- Optionally expandable
 - frida: to a PD diagnostics system
 - frida TD: to a PD and full MWT diagnostics system

^{*} in combination with the BAUR PD-TaD 62 PD diagnostics system.





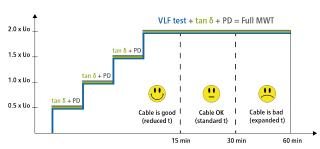


Full Monitored Withstand Test



Combination of methods for more significant information

With the BAUR frida TD VLF tester and diagnostics device and in combination with the PD-TaD 62 PD portable diagnostics system, you can measure dielectric losses and test the cable route for partial discharges during the VLF cable testing. This combination of methods is called **Full MWT** and provides significantly more information than the cable test alone. While the cable test shows whether the cable system can withstand a load over a specified test duration, the dissipation factor measurement enables an evaluation of the condition of the cable



insulation. Moreover, a partial discharge measurement shows and locates the PD faults precisely. The highlight of MWT is the condition-based test duration: Provided it is permitted, the test duration can be shortened, which in turn lowers costs. This way, the cable is only exposed to the increased test voltage for the required duration.

VLF truesinus® - A voltage shape for all methods and method combinations

VLF truesinus® is the only voltage shape that enables both the reliable voltage tests as well as precise dissipation factor and partial discharge measurements. Unlike other voltage shapes, the VLF truesinus® voltage is load-independent, symmetrical and continuous. This is a prerequisite for high precision as well as reproducibility and comparability of measurement results.

Available methods and combinations of methods


| Method | Significance and benefits | BAUR equipment |
|--|---|----------------------|
| VLF testing | Easy voltage test (Verdict: Pass / Fail) | frida |
| tan δ measure- ment | Evaluation of the dielectric condition of the insulation, indication of PD | frida TD |
| PD test | Diagnostics of local weak points and their location | frida & PD-TaD 62 |
| Simultaneous tan δ and PD measurement | ■ Combination of statements of a tan δ measurement and PD measurement | frida TD & PD-TaD 62 |
| | \blacksquare Shorter test duration with simultaneous tan δ and PD measurement | |
| | $\hbox{ {\tt Better detection of hidden faults (e.g. moist joints) through conditioning of weak points and simultaneous monitoring of tan δ values and PD activities}$ | |
| MWT with tan δ | Evaluation of the dielectric condition of the insulation, indication of PD | frida TD & PD-TaD 62 |
| | Intelligent withstand voltage test | |
| | Shorter test duration for cables in good condition | |
| VLF cable testing with parallel PD test | Localisation of faults in the cable insulation | frida & PD-TaD 62 |
| | Intelligent withstand voltage test | |
| Full MWT (VLF cable testing with parallel dissipa- tion factor and partial discharge testing) | Evaluation of the dielectric condition of the insulation, indication of PD | frida TD & PD-TaD 62 |
| | Localisation of faults in the cable insulation | |
| | Intelligent withstand voltage test with shorter test duration for cables in good condition | |
| | \blacksquare Shorter test duration with simultaneous tan δ and PD measurement | |
| | Better detection of hidden faults (e.g. moist joints) through conditioning of weak points and simultaneous monitoring of tan δ values and PD activities | |



Technical data

| Output voltage | |
|--|---|
| Frequency range | 0.01 – 0.1 Hz |
| VLF truesinus® | $1-24 \text{ kV}_{rms} (34 \text{ kV}_{peak})$ |
| VLF square wave voltage | 1 – 34 kV |
| DC voltage | ±1 – 34 kV |
| Resolution | 0.1 kV |
| Accuracy | 1% |
| Load range (VLF testing) | 1 nF – 8 μF |
| Output current | |
| Measurement range | 0 – 14 mA |
| Resolution | 1 μΑ |
| Accuracy | 1% |
| Max. capacitive load | $0.5 \mu F$ at $0.1 Hz$, $24 kV_{rms}$ / $34 kV_{peak}$ |
| | 1 μF at 0.05 Hz, 24 kV _{rms} / 34 kV _{peak} |
| | 8 μF at 0.01 Hz, 18 kV _{rms} / 25 kV _{peak} |
| Dissipation factor measur | rement (frida TD) |
| VLF truesinus® | 1 – 24 kV _{rms} |
| Load range | 10 nF – 8 μF |
| Resolution | 1 x 10 ⁻⁶ |
| Accuracy | 1 x 10 ⁻⁴ |
| Measurement range | 1 x 10 ⁻⁴ – 21 000 x 10 ⁻³ |
| tan d measuring frequency | 0.1 Hz |
| Automatic detection and compensation of leakage currents | with VSE box (optional) |

| Head to proceed and avaluat | en tast and managurament lags based upon |
|---|--|
| MS Excel, version from MS E | te test and measurement logs, based upon excel 2007 |
| General | |
| Input voltage | 100 – 260 V, 50/60 Hz |
| Power consumption | Max. 300 VA |
| Reverse voltage protected | up to 13 kV |
| Degree of protection | IP54 (in closed state) |
| Data interface | USB 2.0 |
| Dimensions (W x H x D) | 438 x 456 x 220 mm |
| Weight (incl. HV test lead) | Approx. 22 kg |
| Ambient temperature (operational) | -10°C to +50°C |
| Storage temperature | -20°C to +60°C |
| Safety and EMC | CE-compliant in accordance with Low Voltage Directive (2014/35/EU), EMC Directive (2014/30/EU), EN 60068-2-ff Environmental testing |
| User interface available in 13 languages | Czech, Chinese (CN), Chinese (TW), Dutch, English, French, German, Italian, Korean, Polish, Portuguese, Russian, Spanish |





frida standard delivery

- BAUR frida VLF tester, incl.
 - HV connection cable, 5 m (fix mounted)
 - GDR 40-136 discharge and earth rod
 - Earth cable, 5 m, with earth terminal
 - Mains supply cord, 2.5 m
 - Diagnostic Reporter and video tutorial on USB drive
 - User manual
 - Pocket guide

Options

- PD-TaD 62 portable PD diagnostics system
- GDR 40-136 discharge and earth rod
- External emergency off unit with signal lamps, 25 m or 50 m cable length

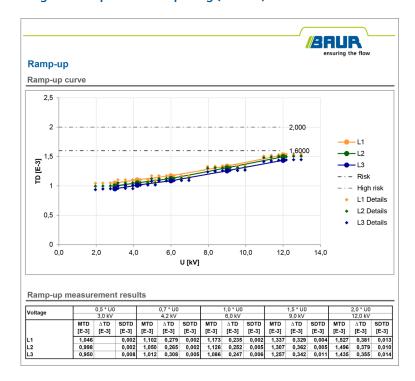
frida TD standard delivery

- BAUR frida TD VLF tester and diagnostics device, incl.
 - HV connection cable, 5 m (fix mounted)
 - BAUR tan delta kit
 - GDR 40-136 discharge and earth rod
 - Earth cable, 5 m, with earth terminal
 - Mains supply cord, 2.5 m
 - Diagnostic Reporter and video tutorial on USB drive
 - User manual
 - Pocket guide

Options

- VSE connection set (for the detection and compensation of leakage currents)
- PD-TaD 62 portable PD diagnostics system
- GDR 40-136 discharge and earth rod
- External emergency off unit with signal lamps, 25 m or 50 m cable length

Diagnostic Reporter – Sample log (extract)



Contact:

BAUR GmbH (Head Office Austria) T+43 (0)5522 4941-0 F+43 (0)5522 4941-3 headoffice@baur.at www.baur.eu

BAUR Prüf- und Messtechnik GmbH T +49 (0)2181 2979 0 F+49 (0)2181 2979 10 vertrieb@baur-germany.de www.baur-germany.eu

BAUR France T+33 (0) 170 701 045 F+33 (0) 172 718 485 info@baur-france.at www.baur.eu/fr

Baur do Brasil Ltda. T+55 11 297 25 272 atendimento@baurdobrasil.com.br www.baur.eu/pt

奥地利保尔公司上海代表处 电话 +86 (0)21 6133 1877 传真+86 (0)21 6133 1886 shanghaioffice@baur.at www.baur.eu/china

BAUR Test Equipment Ltd. (UK) T+44 (0)20 8661 957 sales@baurtest.com www.baurtest.com

BAUR Representative Office Hong Kong T+852 2780 9029 F+852 2780 9039 office.hongkong@baur.at www.baur.eu

BAUR representatives: www.baur.eu/en/baur-worldwide



